

AVAILABLE PARKING:

		AVAILABLE			
LOT	TOTAL	STAFF	VISITOR	STUDENT	TOTAL
NORTH	153	38	10	0	48
EAST	101	81	20	0	101
NORTH EAST	8	0	0	0	0
SOUTHWEST					
CAMPUS	24	12	0	0	12
TOTAL	286	131	30	0	161

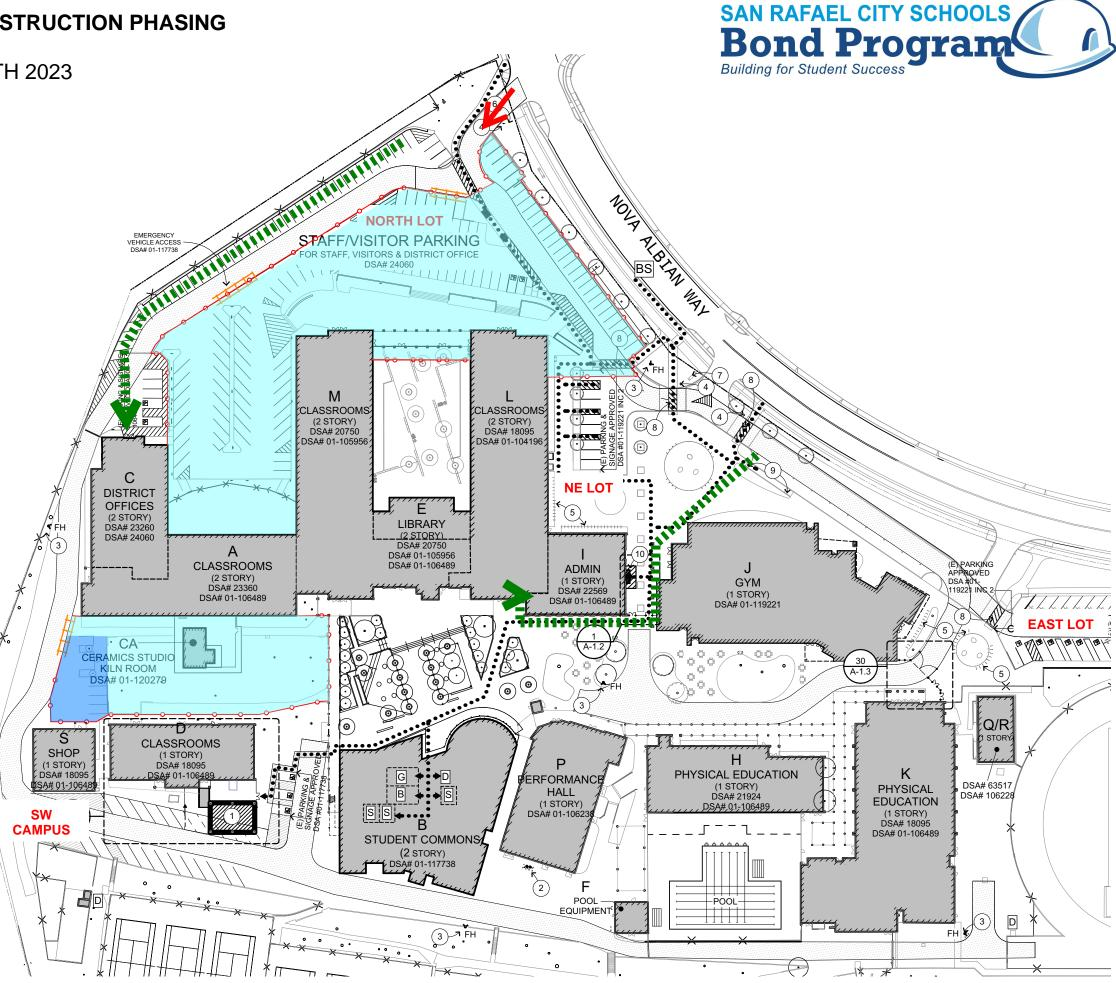
CONSTRUCTION PARKING /

CONSTRUCTION ENTRANCE / EXIT


STAFF ACCESS TO DISTRICT OFFICE

LAYDOWN

GATES

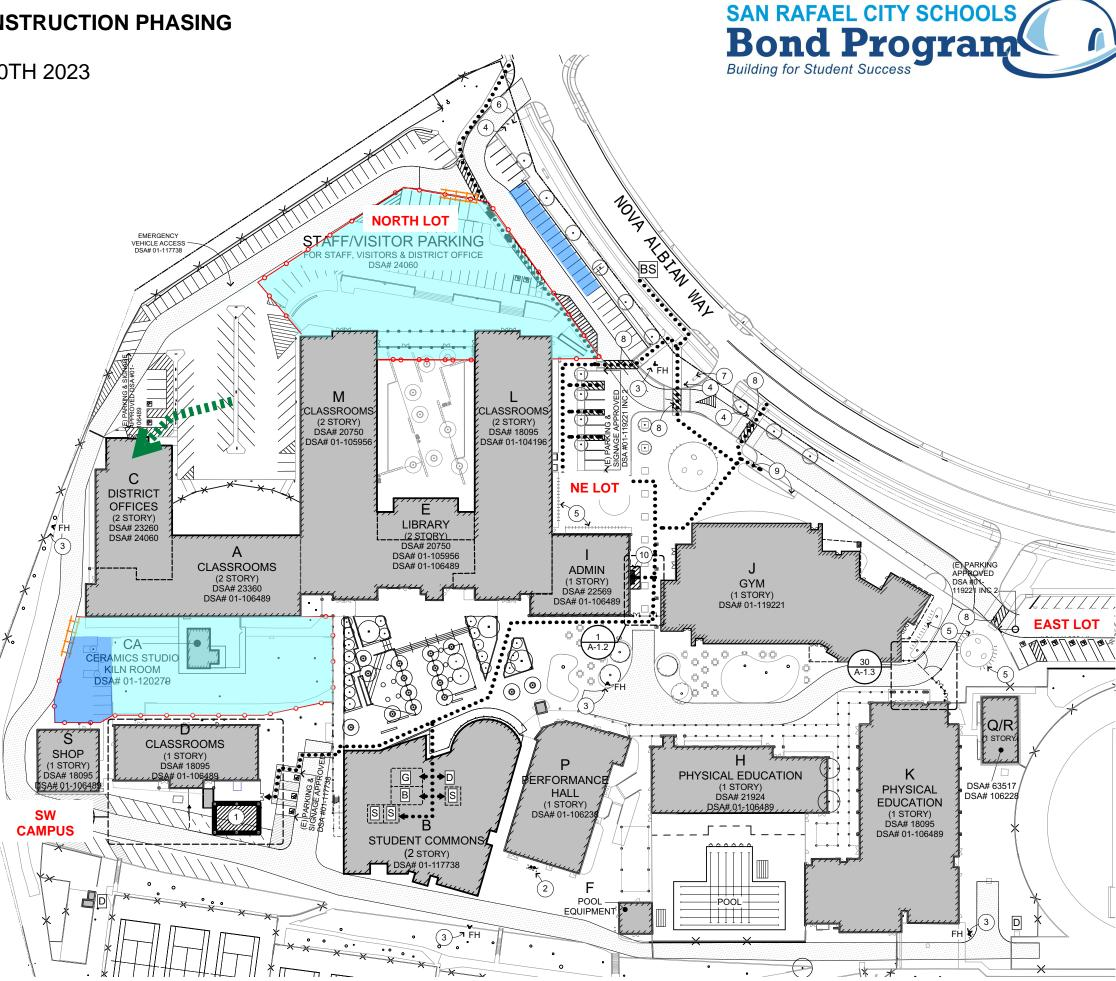




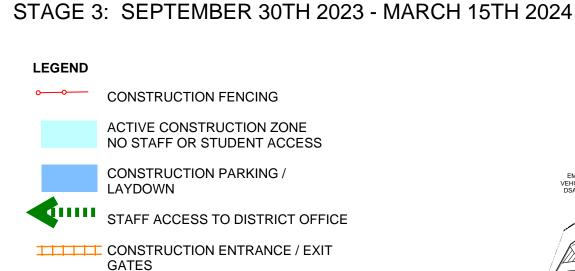


AVAILABLE PARKING:

		AVAILABLE			
LOT	TOTAL	STAFF	VISITOR	STUDENT	TOTAL
NORTH	153	98	20	0	118
EAST	101	41	0	60	101
NORTH EAST	8	0	8	0	8
SOUTHWEST					
CAMPUS	24	12	0	0	12
TOTAL	286	151	28	60	239



TERRA LINDA HIGH SCHOOL - 2023 CONSTRUCTION PHASING



AVAILABLE PARKING:

		AVAILABLE			
LOT	TOTAL	STAFF	VISITOR	STUDENT	TOTAL
NORTH	153	133	20	0	153
EAST	101	41	0	60	101
NORTH EAST	8	0	8	0	8
SOUTHWEST					
CAMPUS	24	20	0	0	20
TOTAL	286	194	28	60	282

